



THEMATIC INSIGHTS

Regulation set to supercharge push on plastics



Olivia Watson Senior Thematic Investment Analyst, Global Research

At a glance

- With voluntary plastic goals yielding little meaningful change on plastic production and recycling, we will soon see the introduction of increased regulation
- Coupled with negative consumer sentiment around the continued production and use of plastic, consumer-facing companies could see imminent increases in costs, particularly those which have made little progress
- Several solutions could be used, including substitution, improved sorting and chemical recycling, but the forthcoming changes will heighten both the risks and opportunities that companies – and investors – must navigate



Introduction

Despite a flurry of attention in recent years from consumers, companies, NGOs and governments, global plastic production has continued its upward trajectory – along with the associated waste and pollution issues. In our view, 2024-25 may be an inflection point for this theme, with numerous milestones coming together: deadlines for voluntary corporate goals and for incoming regulations, the potential finalisation of a UN Plastics Treaty, and the ramp up of new recycled plastic capacity from chemical recycling.

Voluntary goals have yielded little progress...

Since 2020 consumer-facing companies have, under the guise of the Ellen MacArthur Foundation and initiatives such as the Plastics Pact, made voluntary pledges to increase recycled plastic use. In practice, however, progress has been slow. For most companies there remains a big gap between current levels of recycled plastic adoption and those required under 2025 goals (which are typically to have 25% recycled content). There are numerous reasons for this, including increases in petrochemical capacity in China, which has driven lower-cost plastic imports; ongoing challenges in recycled plastic collection, leading to a lack of availability, particularly of food-grade and flexible plastics; and last but not least, inflation, which has made it more challenging for companies to commit to adopt price premiums for recycled plastic. As a result, most consumer companies and packaging companies remain off track versus the 2025 goals (Figure 1).

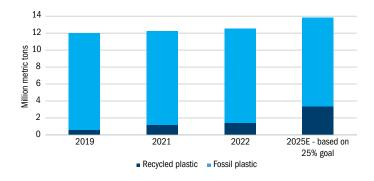


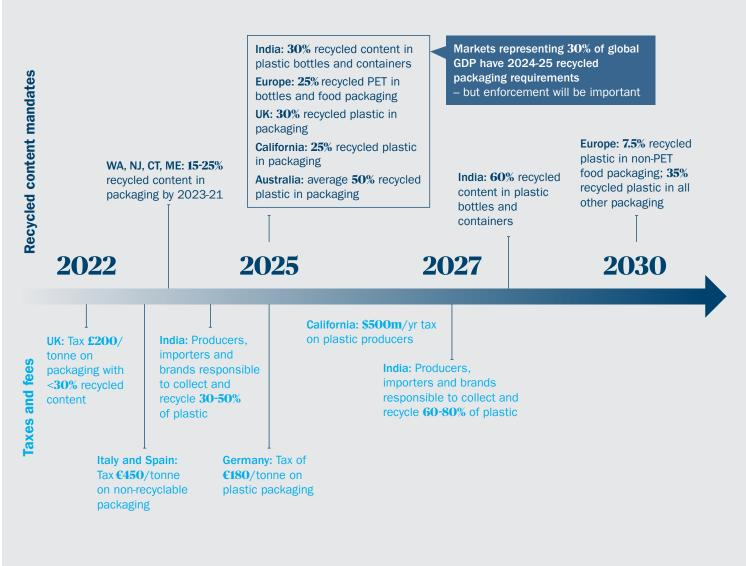
Figure 1: slow progress on recycled plastic use by the top 20 fast-moving consumer goods companies


Source: Ellen Macarthur Foundation, Company reports, CTI analysis, 2024

... setting the scene for increased regulation

The lack of progress does not mean the plastic issue will diminish – rather it continues to gain more attention. This can be seen in the broad, global buy-in to the need for adoption of a UN Plastics Treaty on an accelerated timeline. It can also be seen in the increase in the number of regulations mandating thresholds for recycled plastic, taxes on virgin plastic, and other recent regulations such as the EU's Packaging and Packaging Waste Regulations and California's Plastic Pollution Prevention and Packaging Producer Responsibility Act. The scale of this shift is significant. Markets from Australia to India and Europe to several US states, which collectively account for 30% of global GDP, have 2025 recycled plastic content requirements for packaging. Until now companies have faced few consequences for not meeting voluntary goals, but more "sticks" loom on the horizon (Figure 2).

Figure 2: evolution from voluntary pledges to regulatory-led directives





What are the solutions?

In our view the negative consumer sentiment around plastic, and the flurry of approaching deadlines for regulatory and voluntary goals, will increase costs for consumer-facing companies, particularly those that are lagging. Costs may be in the form of increased price premiums for recycled plastic, investments to change packing lines (for example, from flexible plastic to flexible paper), and taxes and fees to fund investments in plastic recycling, such as through extended producer responsibility¹ (EPR) schemes.

Alongside this we should see more focus on potential solutions, namely material substitution, improved waste sorting and chemical recycling.

Material substitution

Substitution of plastic packaging with other materials is likely to accelerate over the rest of the decade – particularly of plastics with low recyclability, plastics that require specialised recycling infrastructure, and types of plastic with low availability of recycled material. There are several catalysts for this shift:

- Recyclability If plastic recycling rates don't improve, plastic packaging may not meet the thresholds for continued acceptability on the market
- Pricing Taxes on virgin plastic and EPR fees for plastic packaging may narrow the price gap between plastic and other materials
- Availability If recycled plastic continues to be in short supply, this may lead to switching
- Sentiment Consumer sentiment continues to be negative on plastic packaging

The substitution trend is likely to benefit paper and pulp, aluminium and glass packagers, though we expect switching from plastic to paper to be a growth area. In making this switch companies will need to mitigate other potential negative impacts including on deforestation, biodiversity and water pollution.

 $^{\rm 1}$ Gov.uk, Extended producer responsibility for packaging: who is affected and what to do, 11 March 2024

Investment in sorting technologies

Increasing plastic recycling rates relies on consumer behaviour change, as well as improved sorting and collections. US recycling rates remain stubbornly low – around 21%², with the percentage of material actually recycled into new products being even lower. This is likely to gradually change, however, with policies such as EPR across more states helping to finance improved recycling infrastructure. Republic Services³ announced investment in several "polymer centers" focused on high quality sorting of waste plastics, which should lead to improved material quality and better economics.

Even in countries with higher recycling rates, investment in sorting will be needed. In the UK, Veolia highlighted that achieving 50% recycled plastic in packaging would require 10 new plastic sorting facilities and up to 30 more recycling facilities^{4.} Increasing investment in automation and sorting, such as via machines offered by Norwegian firm Tomra, will be important in improving recycling economics and achieving higher recycling rates.

Chemical recycling

The low availability of food-grade recycled plastic, combined with large quantities of unrecyclable plastic waste (due to colorants or contamination, for instance), is focusing attention on chemical recycling technologies, which have the potential to address both challenges. Chemical recycling is a group of diverse recycling approaches such as methanolysis, pyrolysis and enzymatic hydrolysis. In contrast to mechanical recycling where materials are washed, shredded, melted and re-formed to resin, chemical recycling uses more intensive processes to break down plastic waste to monomer level or to pyrolysis oil, a petrochemical feedstock which can be further processed and used to displace naphtha in new plastics production.

Chemical recycling technologies are a key component of the strategies that global chemical companies are setting in response to customer demands for circular production and recycled plastic (Figure 3).

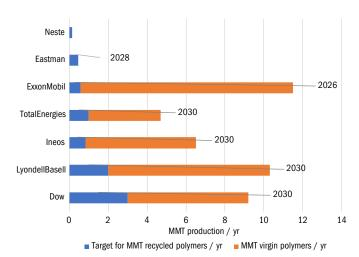


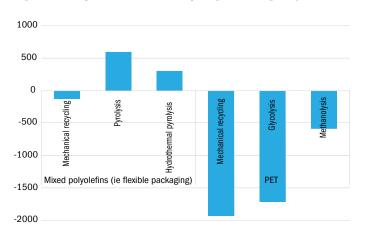
Figure 3: targets for recycled polymer production

Source: Company reports, polymer production estimates from the Minderoo Foundation, as at March 2024. The mention of specific stocks is not a recommendation to deal While promising, chemical recycling is not without potential challenges. Further regulatory clarity is needed, as is a focus on reducing greenhouse gas emissions for some forms of chemical recycling such as pyrolysis. Recent analysis from the EU Joint Research Centre highlighted the higher emissions, on a lifecycle basis, of pyrolysis compared with mechanical recycling and other chemical recycling technologies (Figure 4). Newer innovations such as microwave-assisted pyrolysis and hydrothermal pyrolysis may hold promise to reduce emissions.

Clarity on policy support for chemical recycling would also aid the scale up of these technologies – including support for a "mass balance" approach to accounting for recycled plastic in companies' production mix and in product labelling, and clarification as to whether chemically recycled material can count towards recycling targets in the EU.

Despite the challenges, there are positive signs that progress is being made, such as the recent announcement from specialty materials company Eastman that it has begun generating revenue from on-spec production at its facility in Kingsport, Tennessee.

Figure 4: lifecycle emission for recycling technologies, per EU



Source: EU Joint Research Centre, 2024

² The Recycling Partnership, Report Shows Only 21% of US Residential Recyclables are Captured,

Points to Policy and Investment as Immediate Solutions, 10 January 2024. ³ The mention of specific stocks is not a recommendation to buy or sell

⁴ Veolia, Resource the Future report, March 2024

Conclusion

Undoubtedly, numerous obstacles lie ahead – and these are not to be under-estimated given the slow progress to-date in addressing the plastics challenge. However, 2024-25 could mark the beginning of a shift toward more tangible progress. Such a shift will heighten both the risks and opportunities companies and investors must navigate.

Get to know the author



Olivia Watson, Senior Thematic Investment Analyst, Global Research

Olivia joined Columbia Threadneedle Investments in 2018. As part of the global research team she undertakes thematic research, engages with companies and collaborates with investment teams on the risks and opportunities arising from the shift toward sustainable food and materials and the circular economy. She previously worked at the Principles for Responsible Investment as well as in proxy voting and corporate sustainability consulting.

Contact us



in Follow us on LinkedIn

To find out more visit columbiathreadneedle.com



Important Information

For use by professional clients and/or equivalent investor types in your Jurisdiction (not to be used with or passed on to retail clients). This is a marketing communication. The mention of stocks is not a recommendation to deal.

This document is intended for informational purposes only and should not be considered representative of any particular investment. This should not be considered an offer or solicitation to buy or sell any securities or other financial instruments, or to provide investment advice or services. **Investing involves risk including the risk of loss of principal. Your capital is at risk**. Market risk may affect a single issuer, sector of the economy, industry or the market as a whole. The value of investment financial and accounting standards. The securities **included herein are for illustrative purposes only, subject to change and should not be construed as a recommendation to buy or sell.** Securities **discussed may or may not prove profitable**. The views expressed are as of the date given, may change as market or other conditions change and may differ from views expressed by other Columbia Threadneedle Investments (Columbia Threadneedle) associates or affiliates. Actual investments or investment advice and cosin made by Columbia Threadneedle and its affiliates, whether for its own account or on behalf of clients, may not necessarily reflect the views expressed. This information is not intended to provide investment decisions should always be made based on an investor's specific financial needs, objectives, goals, time horizon and risk tolerance. Asset classes described may not be suitable for all investors. **Past performance does not guarantee future results, and no forecast should be considered a guarantee either**. Information and opinions provide by third parties have been obtained from sources believed to be reliable, but accuracy and completeness cannot be guaranteed. This document and its contents have not been reviewed by any regulatory authority.

In Australia: Issued by Threadneedle Investments Singapore (Pte.) Limited ["TIS"], ARBN 600 027 414. TIS is exempt from the requirement to hold an Australian financial services licence under the Corporations Act and relies on Class Order 03/1102 in marketing and providing financial services to Australian wholesale clients as defined in Section 761G of the Corporations Act 2001. TIS is regulated in Singapore (Registration number: 201101559W) by the Monetary Authority of Singapore under the Securities and Futures Act (Chapter 289), which differ from Australian laws.

In Singapore: Issued by Threadneedle Investments Singapore (Pte.) Limited, 3 Killiney Road, #07-07, Winsland House 1, Singapore 239519, which is regulated in Singapore by the Monetary Authority of Singapore under the Securities and Futures Act (Chapter 289). Registration number: 201101559W. This advertisement has not been reviewed by the Monetary Authority of Singapore.

In Hong Kong: Issued by Threadneedle Portfolio Services Hong Kong Limited 天利投資管理香港有限公司. Unit 3004, Two Exchange Square, 8 Connaught Place, Hong Kong, which is licensed by the Securities and Futures Commission ("SFC") to conduct Type 1 regulated activities (CE:AQA779). Registered in Hong Kong under the Companies Ordinance (Chapter 622), No. 1173058.

In Japan: Issued by Columbia Threadneedle Investments Japan Co., Ltd. Financial Instruments Business Operator, The Director-General of Kanto Local Finance Bureau (FIBO) No.3281, and a member of Japan Investment Advisers Association and Type II Financial Instruments Firms Association.

In the UK: Issued by Threadneedle Asset Management Limited. Registered in England and Wales, Registered No. 573204, Cannon Place, 78 Cannon Street, London EC4N 6AG, United Kingdom. Authorised and regulated in the UK by the Financial Conduct Authority.

In the EEA: Issued by Threadneedle Management Luxembourg S.A. Registered with the Registre de Commerce et des Societes (Luxembourg), Registered No. B 110242, 44, rue de la Vallée, L-2661 Luxembourg, Grand Duchy of Luxembourg.

In Switzerland: Issued by Threadneedle Portfolio Services AG, Registered address: Claridenstrasse 41, 8002 Zurich, Switzerland.

In the Middle East: This document is distributed by Columbia Threadneedle Investments (ME) Limited, which is regulated by the Dubai Financial Services Authority (DFSA). For Distributors: This document is intended to provide distributors' with information about Group products and services and is not for further distribution. For Institutional Clients: The information in this document is not intended as financial advice and is only intended for persons with appropriate investment knowledge and who meet the regulatory criteria to be classified as a Professional Client or Market Counterparties and no other Person should act upon it.

Columbia Threadneedle Investments is the global brand name of the Columbia and Threadneedle group of companies.